

# JOINT HEALTH OVERVIEW AND SCRUTINY COMMITTEE 16 NOVEMBER 2022

#### **LLR COVID-19 & FLU VACCINATION PROGRAMME**

## REPORT OF THE DEPUTY DIRECTOR OF LLR VACCINATION PROGRAMME

#### Purpose of the Report

1. The purpose of this report is to provide an update on the autumn and winter COVID-19 and flu vaccination programme for the eligible population resident within Leicester, Leicestershire and Rutland.

#### **Policy Framework and Previous Decisions**

- 2. In August 2022, the government published its acceptance of Joint Committee on Vaccination and Immunisation (JCVI) guidance to offer a COVID-19 autumn booster to increase immunity in those at higher risk of severe COVID-19 during winter 2022 to 2023. As per this guidance, those eligible are:
  - Residents in care homes for older adults and their staff
  - Frontline health and social care workers
  - All adults aged 50 years and over
  - Persons aged 5 to 49 years in a specific clinical risk group
  - Persons aged 5 to 49 years who are household contacts of people with immunosuppression
  - Persons aged 16 to 49 years who are carers.
- 3. The NHS Evergreen vaccination offer continues to be available to:
  - Everyone aged 5 (on or before 31 August 2022) and over can get a first and second dose of the COVID-19 vaccine.
  - People aged 16 and over, and some children aged 12 to 15, can also get a booster dose.
  - People aged 5 and over who had a severely weakened immune system when they had their first or second dose will be offered an additional primary dose (third dose) before any booster doses.
- 4. The NHS influenza (flu) immunisation programme 2022-23 confirms those eligible are:
  - All children aged 2 or 3 years on 31<sup>st</sup> August 2022

- All primary school aged children (from reception to year 6)
- Those aged 6 months to under 65 years in clinical risk groups
- Pregnant women
- Those aged 65 years and over
- Those in long-stay residential care homes
- Carers
- Close contacts of immunocompromised individuals
- Frontline health and social care staff.

#### **Background**

#### 5. COVID-19 Vaccination Programme

For this phase of the local COVID-19 vaccination programme, the choice and accessibility of the vaccination offer surpasses previous LLR campaigns, with a greater number of GP practices and community pharmacists participating, supplemented by hospital hubs and some non-NHS sites.

- 6. Dedicated roving vaccination teams started visiting care homes to vaccinate residents and staff from w/c 5 September. To date 74% of the older adult care home population across LLR have been vaccinated. Housebound people have also been prioritised with a dedicated mobile vaccination team working in conjunction with GPs and community pharmacists.
- 7. The formal launch of the autumn campaign on 12 September opened up to people aged 75 years and over and self-declaring health and social care workers initially. Over time, other eligible groups of people have been invited to take up their autumn booster vaccination offer. Whilst GPs have been inviting their own patients to be vaccinated, individuals are free to choose to access their vacation offers from wherever they choose, ie community pharmacist, Glenfield drive-through, etc.
- 8. People who are eligible may be offered their COVID-19 booster and a flu jab at the same time, subject to supply, with the doses approved to be co-administered.
- 9. Two mobile vaccination units operate across LLR. Collaborative intelligence and insight carefully select optimum 'heart of the community' locations based on deprivation, low vaccine uptake, high footfall.
- A dedicated roving team targets and are sited in prime locations based on partnership intelligence and insight located in areas of deprivation and low vaccination uptake.
- Bespoke work continues to focus on vaccine inequality to improve access, convenience and information in relation to both the flu and COVID-19 vaccination offers. Such work includes homeless/rough

- sleepers, asylum seekers, pregnant women, immunosuppressed patients, disadvantaged groups, etc.
- 12. In addition to existing activity, preparatory work is underway in the event of a national request to accelerate the programme to mitigate broader pressures on the NHS as a whole. This surge planning involves increasing operational capacity across all sites and may include opening new sides to further address vaccine inequalities.

#### 13. Flu

The 2022-23 flu programme began as usual from 1 September with sites vaccinating when locally procured vaccine allows. As at 3<sup>rd</sup> November 2022, 259,865 (35.36%) vaccination doses had been given to the total eligible population, some 734.,969.

#### **Background Papers** (excluding exempt items)

14. None.

#### <u>Circulation under the Local Issues Alert Procedure</u>

15. None.

#### **Officer to Contact**

16. Kay Darby, telephone: 07960 144648, email: kay.darby1@nhs.net

#### **List of Appendices**

17. Appendix 1: COVID-19 Vaccination Programme Estate

Appendix 2: COVID-19 Vaccination Programme Coverage

Appendix 3: Flu Vaccination Programme Uptake: City, County & Rutland

Appendix 4: Flu & COVID-19 Vaccination Co-administration

Appendix 5: COVID-19 Autumn Vaccination Performance: City, County & Rutland

Appendix 6: COVID-19 Autumn Vaccination Ethnicity Uptake

Appendix 7: LLR ICS COVID-19 Vaccination Uptake Performance by JCI

Cohort & National / Midlands Comparison

#### **Equalities and Human Rights Implications**

18. All local NHS vaccination programme activity is subject standard operational procedures, clinical assurance, risk assessments and is fully compliant with JCVI guidance and NHSE protocols to adhere to equalities and human rights guidance and regulations.

#### **Appendix 1: COVID-19 Vaccination Programme Estate**

Site Name	Provider			
v	·			
Astill Lodge Pharmacy	Astill Lodge Pharmacy			
Belgrave Pharmacy	Belgrave Pharmacy			
Boots - Fosse Park	Boots			
Brennans Pharmacy - Ibstock	Brennans			
Burton Street Car Park	Mr Pickfords			
Cosby Pharmacy	Village Pharmacy			
Countesthorpe Chemist	Countesthorpe Chemist			
Delivery Pharmacy - Jacknell Road	Delivery Pharmacy			
Evans Pharmacy	Evans Pharmacy			
Glenton R & Sons Ltd	Glenton R & Sons Ltd			
Hamilton Pharmacy	Hamilton Pharmacy			
Healthcare Pharmacy Ltd	Healthcare Pharmacy Ltd			
HMS Pharmacy	HMS Pharmacy			
Jalaram Community Centre	Patels Chemist			

Site Name	Provider
	v.
KM Brennan Chemist	Brennans
Masons Chemist	Masons Chemist
Medicure Pharmacy	Medicure Pharmacy
Melton Pharmacy	Melton Pharmacy
Melton Road (Omcare)	Omcare Pharmacy
Mistry Pharmacy	Mistry Pharmacy
Mr Pickfords	Mr Pickfords
Oakwood Pharmacy	Oakwood Pharmacy
Pearl Chemist	Pearl Chemist
Rutland Late Night Pharmacy	Rutland Late Night Pharma
Saffron Lane Pharmacy	Saffron
Severn Pharmacy	Severn Pharmacy
St Theodore's Church	Wymeswold Pharmacy
Vision Pharmacy - Leicester	Vision Pharmacy

#### **Hospital hubs**

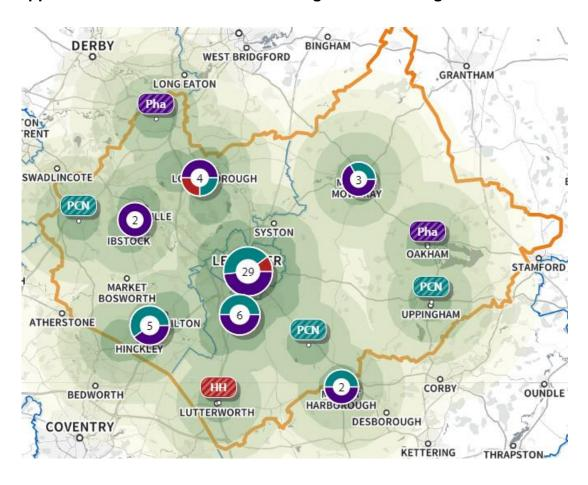
- Feilding Palmer Hospital
- Glenfield Hospital
- Leicester General Hospital
- Leicester Royal Hospital
- Loughborough Hospital

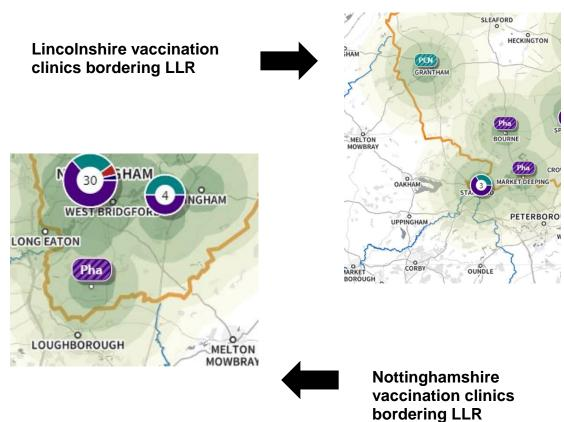
#### Other clinic locations:

- Highcross shopping centre
- Drive-through at County Offices, Glenfield
- Burton Street, Melton Mowbray
- Mobile vaccination vehicles operating across LLR

GPs & loca	ations		
Barwell Medical Centre	Fosseway PCN		
Community Health Centre	Leicester City Central PCN		
Fosse Medical Centre	Millennium PCN		
Glenfield Surgery	G3 PCN		
Heath Lane Surgery	Bosworth PCN		
Humberstone Medical Centre	Salutem PCN		
Kibworth Medical Centre	Cross Counties PCN		
Latham House - MSV	MSV PCN		
Maples Family Medical Practice	Hinckley Central PCN		
Market Harborough Medical Centre	Market Harborough PCN		
Measham Medical Unit	NWL PCN		
Merridale Medical Centre	City Care Alliance PCN		
Northfield Medical Centre	South Blaby & Lutterwort		
Rosebery Medical Centre	Charnwood Federation		
Springfield Road Medical Centre	Aegis PCN		
St Peters Health Centre	Leicester Foxes PCN		
Sturdee Road	Leicester City South PCN		
The Charnwood Practice	Belgrave & Spinney PCN		
Thorpe Astley Community Centre	North Blaby PCN		
Two Steeples Medical Centre	Oadby & Wigston PCN		
Uppingham Surgery - Rutland	Rutland PCN		
Victoria Park Health Centre	Leicester City & Uni PCN		
Westcotes Health Centre	Orion PCN		

**Appendix 2: COVID-19 Vaccination Programme Coverage** 



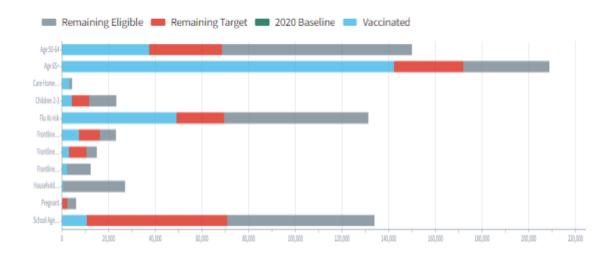


#### Appendix 3: Flu Vaccination Uptake: City, County & Rutland

#### LLR figures:

• Eligible population: 734,969

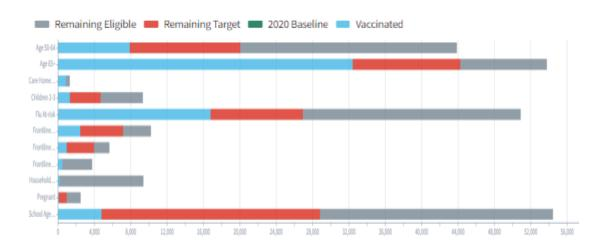
Vaccines administered: 259,865 (35.36%)



#### City figures:

• Eligible population: 245,005

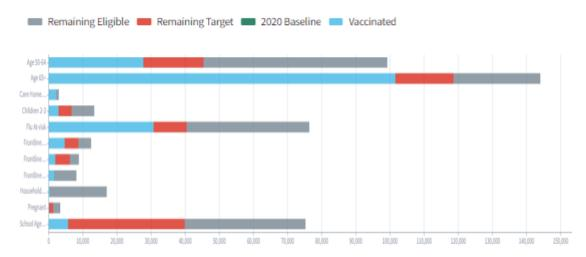
Vaccines administered: 68,167 (27.82%)



#### **County figures:**

• Eligible population: 460,749

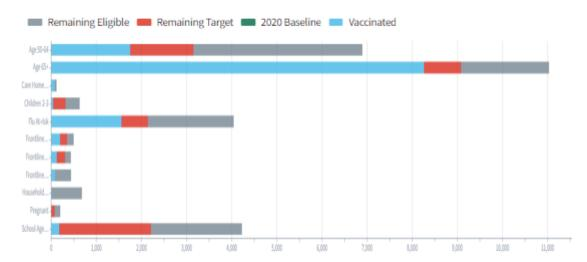
• Vaccines administered: 179,421 (38.94%)



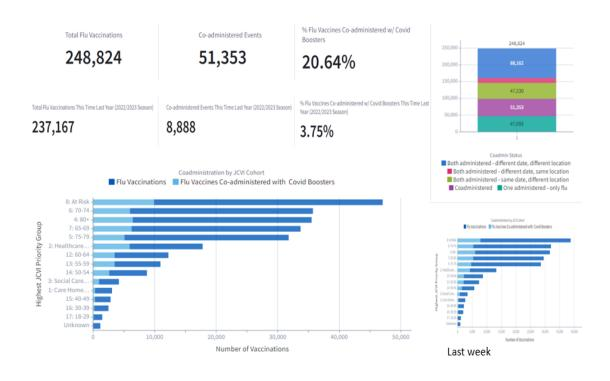
#### Rutland figures:

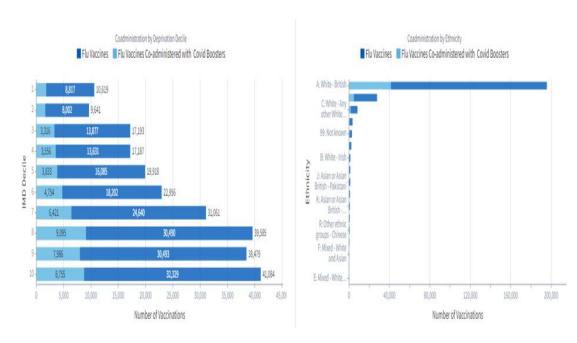
Eligible population: 29,185

• Vaccines administered: 12,274 (42.06%)



#### Appendix 4: Flu & COVID-19 Vaccination Co-administration





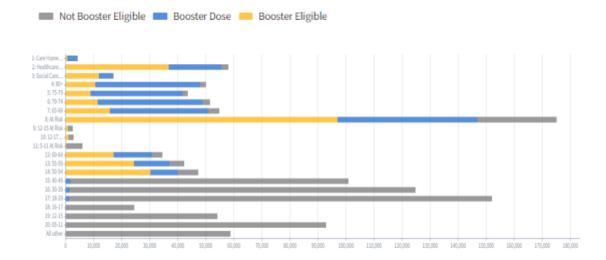
### Appendix 5: COVID-19 Autumn Vaccination Performance: City, County & Rutland

#### **LLR figures**

• Total population: 1,198,354

• Booster eligible population: 523,777

• Booster doses administered: 256,341 (48.9%)

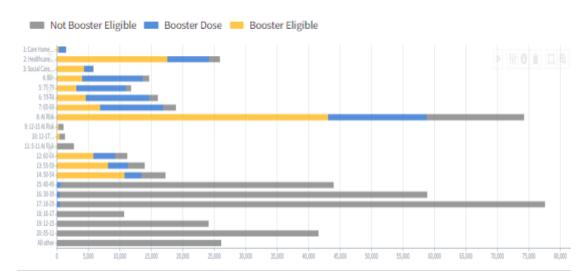


#### **City figures**

• Total population: 499,237

Booster eligible population: 181,112

• Booster doses administered: 71,662 (39.6%)

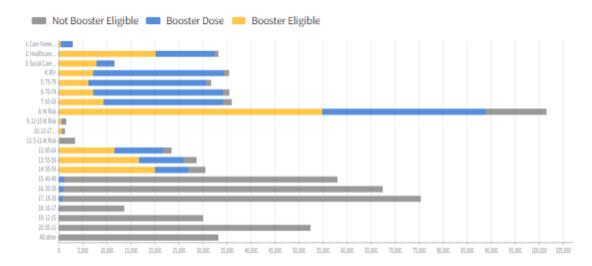


#### **County figures**

• Total population: 706,732

• Booster eligible population: 345,259

• Booster doses administered: 185,640 (52.9%)

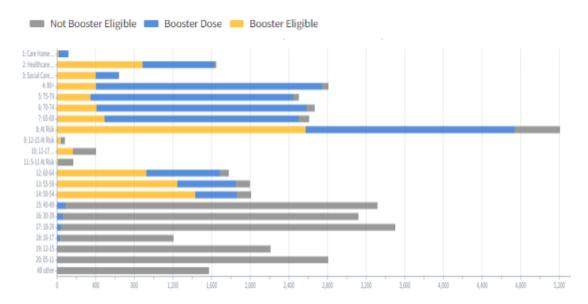


#### **Rutland figures**

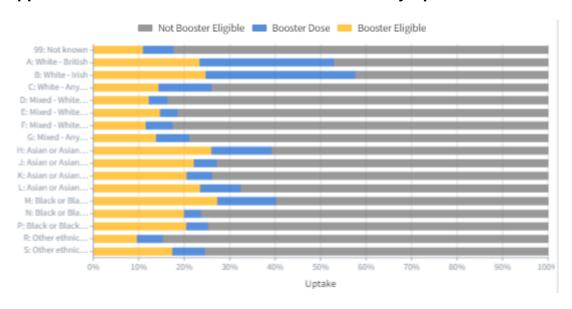
Total population: 42,381

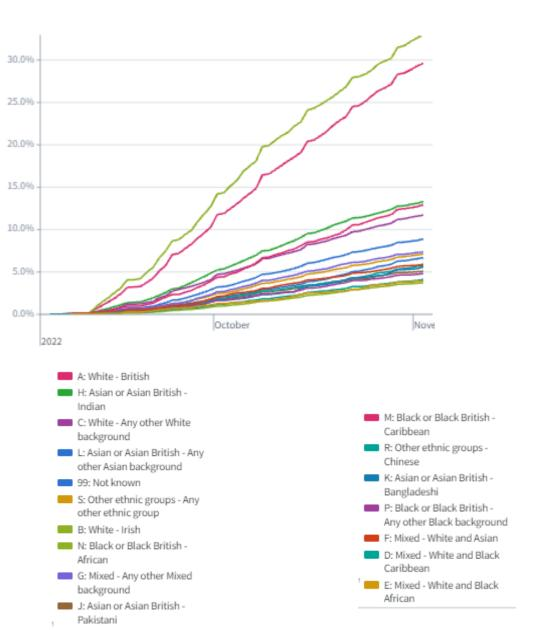
• Booster eligible population: 23,026

Booster doses administered: 13,886 (59.4%)



#### **Appendix 6: COVID-19 Autumn Vaccination Ethnicity Uptake**





# Appendix 7: LLR ICS COVID-19 Vaccination Uptake Performance by JCI Cohort & National / Midlands Comparison

(Source: NHSE 24/10/2022)

Equal to or greater than National Uptake
Within the 70th Percentile of National Uptake
Below the 70th Percentile of National Uptake

JCVI	National	Midlands	LLR
1: Care Home Residents & Residential Care Workers	78.18%	78.26%	81.78%
2: Healthcare Workers	29.41%	29.56%	27.82%
3: Social Care Workers	22.63%	24.04%	23.88%
4: 80+	70.29%	70.30%	70.84%
5: 75-79	72.25%	72.57%	72.20%
6: 70-74	68.84%	69.19%	69.68%
7: 65-69	61.40%	60.41%	60.40%
8: At Risk	27.48%	28.02%	27.80%
9: 12-15 At Risk	14.21%	14.48%	13.17%
10: 12-17 Household contacts of immunosuppressed	1.21%	1.33%	1.69%
11: 5-11 At Risk	19.35%	23.69%	19.56%
12: 60-64	25.51%	26.40%	26.04%
13: 55-59	16.82%	18.41%	18.34%
14: 50-54	11.25%	12.00%	11.91%

**ENDS**